Moses Toolkit and Eman, an Experiment Manager

Ondřej Bojar, Aleš Tamchyna Institute of Formal and Applied Linguistics Faculty of Mathematics and Physics Charles University, Prague

Mon Sept 9, 2013

## Outline

Lecture:

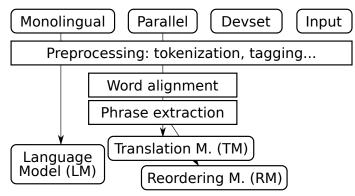
- ▶ Bird's Eye View of (Phrase-Based) MT.
  - With pointers to Moses repository.
- Experiment Management.
  - Motivation.
  - Key features of Eman.

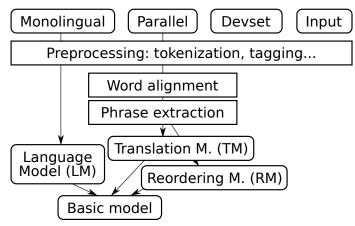
Lab:

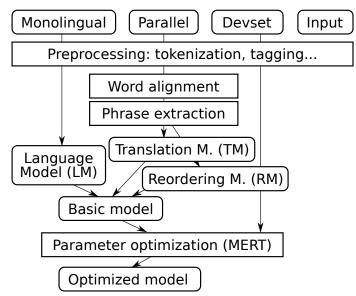
- ► Get your Czech→English MT system now.
- Improve it by aligning on lemmas.



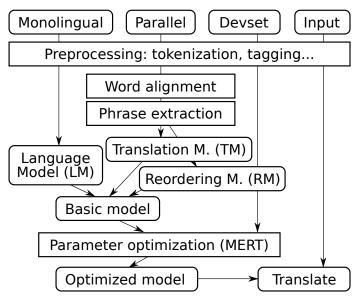




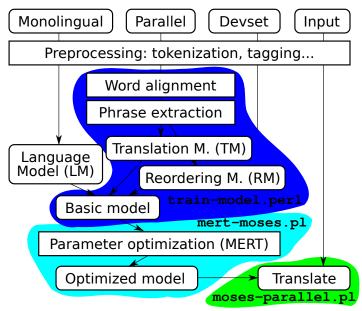




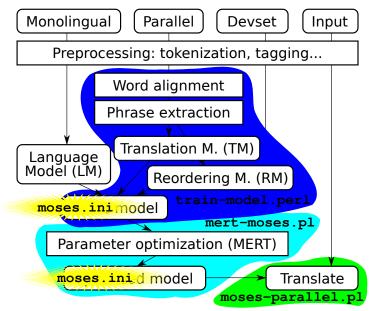
Bird's Eye View of Phrase-Based MT



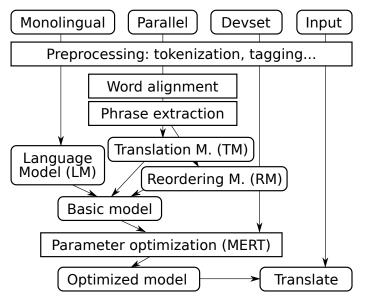
Bird's Eye View of Phrase-Based MT



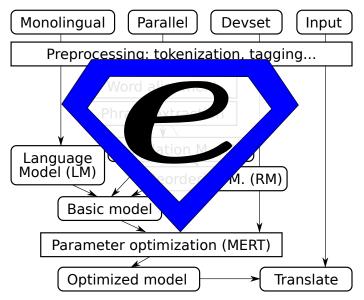
Bird's Eye View of Phrase-Based MT



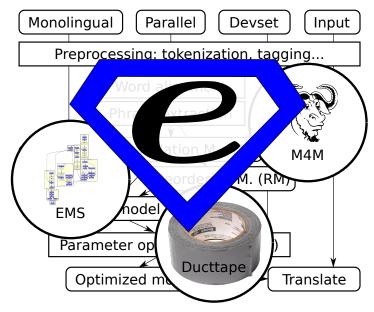
## Now, This Complex World...



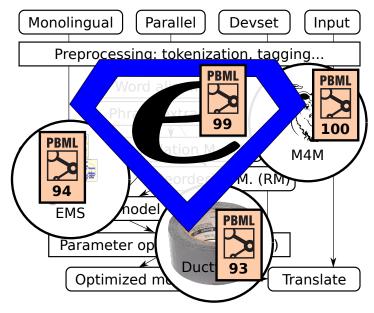
## ... Has to Be Ruled by Someone



## ... Has to Be Ruled by Someone



## ... Has to Be Ruled by Someone



# Motivation for Experiment Mgmt (1/2)

Research needs reproducibility.

Console-based environment alone helps a lot:

- Bash history of past commands.
- Log files.
- Complications:
  - Experiments carried out in parallel.
    - Experiments can take days.
    - $\Rightarrow$  Easy to lose track.
  - Should reuse large intermediate files.
  - Different versions of the research software.
     (Both daily updates as well as yearly updates.)

# Motivation for Experiment Mgmt (2/2)

Research is search.

(for the best procedure, the best configuration, ...)

You can think of research in  $\ensuremath{\mathsf{AI}}\xspace/$  machine-learning terms.

- Heuristics:
  - Run quick probes (small data) first, then replicate on full.
- Beam Search: Increase *your* beam size:
  - Run ~10 variations of each experiment.
- Genetic Algorithms:
  - Clone and modify most successful experiments.
- ("The best" varies based on the metric chosen.)
  - So look at more metrics at once.

## Features of Eman

- Console-based  $\Rightarrow$  easily scriptable (e.g. in bash).
- ▶ Versatile: "seeds" are up to the user, any language.
- Support for the manual search through the space of experiment configurations.
- Support for finding and marking ("tagging") steps or experiments of interest.
- Support for organizing the results in 2D tables.
- Integrated with SGE
  - $\Rightarrow$  easy to run on common academic clusters.


eman --man will tell you some details. http://ufal.mff.cuni.cz/eman/ has more.

## Eman's View

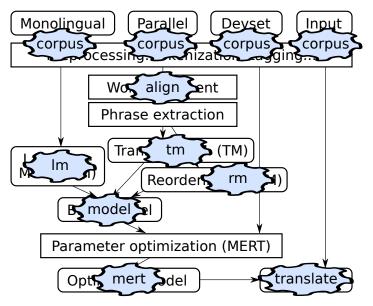
- Experiments consist of processing STEPS.
- Steps are:
  - of a given type, e.g. align, tm, lm, mert,
  - defined by immutable variables, e.g. ALISYM=gdfa,
  - all located in one directory, the "playground",
  - timestamped unique directories, e.g. s.mert.a123.20120215-1632
  - self-contained in the dir as much as reasonable.
  - dependent on other steps, e.g. first align, then build tm, then mert.



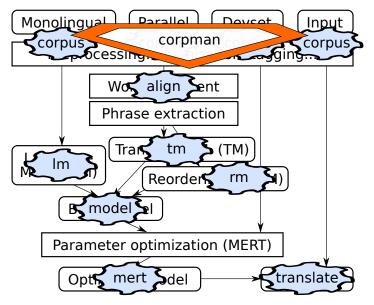
## Our Eman Seeds for MT



## Our Eman Seeds for MT



## Our Eman Seeds for MT



# Why INITED $\rightarrow$ PREPARED $\rightarrow$ RUNNING?

- The call to eman init seed:
  - Should be quick, it is used interactively.
  - Should <u>only</u> check and set vars, "turn a blank directory to valid eman step".
- The call to eman prepare *s.step.123.20120215*:
  - May check for various input files.
    - Less useful with heavy experiments where even corpus preparation needs cluster.
  - Has to produce **eman.command**.
    - $\Rightarrow$  A chance to check it: are all file paths correct etc.?
- The call to eman start *s.step.123.20120215*:
  - Sends the job to the cluster.

## Eman's Bells and Whistles

Experiment management:

- ► Is, vars, stat for simple listing,
- select for finding steps,
- traceback for full info on experiments,
- redo failed experiments,
- clone individual steps as well as whole experiments.
   Meta-information on steps:
  - status,
  - tags, autotags,
  - collecting results,
  - **tabulate** for putting results into 2D tables.

## Finding Steps: eman select

- Step dirs don't have nice names.
- You need to locate steps of given properties.
- What all language models do I have?
  - eman Is Im
  - eman select t lm
- If we need just the finished ones:
  - eman stat Im | grep DONE
  - eman select t lm d
- And just 5-gram ones for English:
  - eman select t lm d vre ORDER=5 vre CORPAUG=en

#### Whole Experiment = eman traceback eman traceback s.evaluator.8102edfc.20120207-1611

Options: --vars --stat --log ... --ignore=steptype

## Deriving Experiments using **clone**

The text form of traceback allows to tweak the experiment:

eman tb step | sed 's/cs/de/' | eman clone replicates our experiment on German instead of Czech.

The regex substitution is available in eman itself:

- eman tb step -s '/cs/de/' -s '/form/lc/' shows the traceback with the substitutions highlighted.
  - A good chance to check if the derivation does the intended.

# eman tb step -s '/cs/de/' -s '/form/lc/' \\ | eman clone --dry-run

- Last chance to check if existing steps get reused and what vars will new steps be based on.
- Drop --dry-run to actually init the new steps.
- Add --**start** if you're feeling lucky.

# Hacking Welcome

Eman is designed to be hacking-friendly:

- Self-contained steps are easy to inspect:
  - all logs are there,
  - all (or most of) input files are there,
  - the main code (eman.command) is there,
  - often, even the <u>binaries</u> are there, or at least clearly identifiable.
- Step halfway failed?
  - $\Rightarrow$  Hack its **eman.command** and use **eman continue**.
- Seed not quite fit for your current needs?
  - $\Rightarrow$  Just init the step and hack **eman.seed**.
  - $\Rightarrow$  Or also prepare and hack **eman.command**.

Always mark manually tweaked steps, e.g. using eman's tags.

## Fit for Cell-Phone SSH ©

- Experiments run long but fail often.
- You don't want to be chained to a computer.
- Most eman commands have a short nickname.
  - How are my last 10 merts?eman sel t mert | 10 --stat

Specify steps using any part of their name/hash or result:

- s.foobar.a0f3b123.20120215-1011 failed, retry it: eman redo a0f3 --start
- How did I achieve this great BLEU score of 25.10?
   eman tb 25.10 --vars | less

## Fit for Team Work

Playgrounds can be effectively merged:

- eman add-remote /home/fred/playground freds-exps
- ▶ You can re-interpret Fred's results.
- You can clone Fred's experiments.
- ▶ You can make your steps depend on Fred's steps.
  - Only a shared file system is needed.

Caveat: we don't bother checking for conflicts yet.

# Summary So Far

- Bird's eye view of (PB)MT.
- Research = **Re**producible **Search**.
- Eman as one of experiment management systems.
  - ▶ STEPS are reusable self-contained directories.
  - ► TRACEBACKS describe a complete experiments.
  - Deriving new by CLONING (modified) tracebacks.
  - Console and hacking friendly.

Now the tutorial:

- Using eman and our seeds for MT:
  - ► Train a Czech→English PBMT system.
  - Inspect what everything is being done.
  - Improve the system by aligning lemmas, not forms.

## Getting Started

- At Student machines, ÚFAL machines, or your laptop... "Install" eman in your home directory:
  - git clone https://redmine.ms.mff.cuni.cz/eman.git
- Make sure eman is in your PATH: Bad things happen if not.
- export PATH=\$HOME/eman/bin/:\$PATH
  echo "export PATH=\$HOME/eman/bin/:\\$PATH" >> ~/.bashrc
- Get our SMT Playground (with all the seeds):
  - git clone \
    https://redmine.ms.mff.cuni.cz/ufal-smt-playground.git

## **Fix Perl Dependencies**

Set up a local Perl repository.

http://stackoverflow.com/questions/2980297

Copy & paste code from the first answer, just change .profile to .bashrc

Install the required packages:

cpanm YAML::XS

Confirm that eman runs:

eman --man

# Setup Corpora

- Czech $\rightarrow$ English translation
- Training data: roughly 0.1% of CzEng 1.0 (15k sentence pairs)
- ▶ Dev set: 10% of WMT 2012 (300 sentence pairs)
- ▶ Test set: 10% WMT 2013 (300 sentence pairs)

Download the data:

http://bit.ly/mtm13corpora

Extract it into a subdirectory your playground, e.g.:

mkdir ~/ufal-smt-playground/playground/corpora

## Importing the Corpora

- Every corpus has to "enter the world of eman".
- This can be done using the seed corpus.
- "eman init corpus" requires the following variables:
  - TAKE\_FROM\_COMMAND command which produces the corpus
  - OUTCORP corpus name
  - OUTLANG corpus language
  - OUTFACTS description of factors
  - OUTLINECOUNT number of lines that we are expecting to get, used as a sanity check

# Importing the Corpora

 $\mathsf{E}.\mathsf{g}.$  for training data, the Czech side:

```
TAKE_FROM_COMMAND="cat ../corpora/train.cs" \
OUTLINECOUNT=15000 \
OUTCORP=train OUTLANG=cs \
OUTFACTS=lc+lemma+tag \
eman init --start corpus
```

Inspect the step directory. Where is the corpus stored?
 Create a bash script/ "one-liner" to import all corpora: train/dev/test, cs/en (loop over sections and languages).

#### Did it work? Find out:

eman 1s --stat

Frequent mistake: wrong OUTLINECOUNT for dev and test.

## Listing and Printing Corpora

Corpman links symbolic names with corpus steps:

./corpman ls # show all registered corpora

Corpman ensures uniform pre-processing:

./corpman train/cs+lemma --dump

# (Construct and) print the corpus as lemmas.

Bonus: Calculate the OOV (out-of-vocabulary) rate of the test data given the training data for:

English vs. Czech and lowercase forms vs. lemmas Use ufal-smt-playground/scripts/count-oov.pl or oov.pl from Moses. (Or write your own.)

# Compiling Moses

In eman's philosophy, software is just data.

- Binaries should be compiled in timestamped step dirs.
- ... so we know the exact code that was used.

Compile moses and GIZA++:

```
MOSESBRANCH=RELEASE-1.0 \
eman init --start mosesgiza
```

Examine the step dir. Where is the compilation log? Bonus (hard): Make another mosesgiza step where Moses prints "OOV" every time it encounters an out-of-vocabulary word.

# Baseline Experiment

```
cat ~mtm003/baseline.traceback \
| eman clone --start
```

🖄 While the experiment runs:

- Copy the traceback into your playground.
- Modify it to train word alignment on **lemmas** instead of **lc**. (But preserve the translation lc→lc!)
  - Note that ALILABEL is somewhat arbitrary but has to match between align and tm.

Bonus: do the required edits using substitution in eman. Hint: eman --man, look for the "traceback" command.

- ▶ Go to one of your baseline model steps, look at files:
- Language model: lm.1.gz

 $^{ imes}$  What is more probable: "united kingdom" or "united states"?

- ▶ Go to one of your baseline model steps, look at files:
- Language model: lm.1.gz

What is more probable: "united kingdom" or "united states"?
 Why are longer *n*-grams more probable than short ones?

- ▶ Go to one of your baseline model steps, look at files:
- Language model: lm.1.gz

What is more probable: "united kingdom" or "united states"?
 Why are longer *n*-grams more probable than short ones?

Phrase table: tm.1/model/phrase-table.0-0.gz

How do you say "hi" in Czech?

- ▶ Go to one of your baseline model steps, look at files:
- Language model: lm.1.gz

What is more probable: "united kingdom" or "united states"?
 Why are longer *n*-grams more probable than short ones?

Phrase table: tm.1/model/phrase-table.0-0.gz
 How do you say "hi" in Czech?
 Phrase scores are P(f|e), lex(f|e), P(e|f), lex(e|f).

Given that, what do the counts in the last column mean?

(Let's look e.g. at the phrase "ahoj ||| hi".)



# Now many iterations did MERT take?



# How many iterations did MERT take? How did the BLEU score on the devset change?

# Tuning



How many iterations did MERT take?
 How did the BLEU score on the devset change?
 How much disk space did your MERTs need?

# Tuning



How many iterations did MERT take? How did the BLEU score on the devset change? Now much disk space did your MERTs need?

- Standard Unix tool: eman du -sh s.mert.\*
- Fman status:

eman eman 1s mert --dus --stat

Let's compare MT quality (BLEU) of 2 systems:

- alignment on lowercase forms
- alignment on lemmas

Let's compare MT quality (BLEU) of 2 systems:

- alignment on lowercase forms
- alignment on lemmas

Look at evaluator steps. Which one is the baseline?

Trace back + grep: eman tb --vars s.evaluator.xyz | grep ALIAUG

Let's compare MT quality (BLEU) of 2 systems:

- alignment on lowercase forms
- alignment on lemmas

- Trace back + grep: eman tb --vars s.evaluator.xyz | grep ALIAUG
- Trace forward from the alignment step: eman tf \$(eman sel t align vre 'SRC.\*lc')

Let's compare MT quality (BLEU) of 2 systems:

- alignment on lowercase forms
- alignment on lemmas

- Trace back + grep: eman tb --vars s.evaluator.xyz | grep ALIAUG
- Trace forward from the alignment step: eman tf \$(eman sel t align vre 'SRC.\*lc')
- Or just one select query: eman sel t evaluator br t align vre 'SRC.\*lc'

Let's compare MT quality (BLEU) of 2 systems:

- alignment on lowercase forms
- alignment on lemmas

- Trace back + grep: eman tb --vars s.evaluator.xyz | grep ALIAUG
- Trace forward from the alignment step:
   eman tf \$(eman sel t align vre 'SRC.\*lc')
- Or just one select query: eman sel t evaluator br t align vre 'SRC.\*lc'
   BLEU is in the "s.evaluator.../scores" file.

## Team Work

- ► MERT is unstable ⇒ multiple runs needed for a better estimate of "true" system performance.
- ▶ We do have multiple runs! ...among us.
- We will use eman addremote to share experiments.

Caveat: Your home directory is not accessible to other users. Let's fix that first:

cd ~ ; fs setacl -dir . -acl system:authuser rl ;
find ufal-smt-playground -type d \
-exec fs setacl -dir {} -acl system:authuser rl \;

# Team Work

- Import your colleague's experiments, e.g.: eman addremote \ ~mtm999/ufal-smt-playground/playground fred
- Also add Aleš's playground for pre-compiled multeval: ~mtm003/multeval/playground
- Reindex (your playground): eman reindex && ./corpman reindex

... from now on, eman 1s is better than plain 1s.

# Team Work

Use eman select --remote to find evaluator steps.
 Bonus: import evaluator steps from more playgrounds to get more reliable statistics (2 runs is too few).
 Run multeval (Clark et al. 2011):

MEVALBIN=s.mevalbin.f6750437.20130906-1727 \
BASELINE\_EVALSTEPS="s.evaluator.XYZ,s.evaluator.WXY" \
IMPROVED\_EVALSTEPS="s.evaluator.ABC,s.evaluator.DEF" \
eman init --start multeval

Results are written to scores file.

Run word alignment on lcstem4, lcstem5.

- Run word alignment on lcstem4, lcstem5.
- Try different orders of the language model (3, 4, 6).

Run word alignment on lcstem4, lcstem5.

Try different orders of the language model (3, 4, 6).

Translate from Czech lemmas into English forms (1c).

- Run word alignment on lcstem4, lcstem5.
- $^{\circ}$  Try different orders of the language model (3, 4, 6).
- Translate from Czech lemmas into English forms (1c).
- Solution Try the opposite translation direction: English $\rightarrow$ Czech.

- Run word alignment on lcstem4, lcstem5.
- $^{\circ}$  Try different orders of the language model (3, 4, 6).
- Translate from Czech lemmas into English forms (1c).
- Solution Try the opposite translation direction: English $\rightarrow$ Czech.
- Set up a factored system:
  - Ic $\rightarrow$ Ic (baseline path), and
  - lemma $\rightarrow$ lc (alternative path).

# Summary

Hopefully, you now understand:

- within (PB)MT:
  - ▶ the structure of a (PB)MT experiment,
  - what is the language model and the translation model,
- meta-level:
  - eman's organization of the experimentation playground,
  - the idea of <u>cloning</u> of experiments.

If you want to help:

- use eman,
- contribute to the "Commonspector" project.

# Extra Slides

#### Eman is Versatile

What types of steps should I have?

• Any, depending on your application.

What language do I write steps in?

Any, e.g. bash.

What are the input and output files of the steps?

- Any, just make depending steps understand each other.
- Steps can have many output files and serve as prerequisites to different types of other steps.

What are measured values of my experiments?

Anything from any of the files any step produces.

#### What the User Implements: Just Seeds

Technically, a seed is any program that:

- responds to arbitrary environment variables,
- runs eman defvar to register step variables with eman,
- produces another program, ./eman.command that does the real job.
- The seed is actually run twice:
  - At "init": to check validity of input variables and register them with eman.
  - At "prepare": to produce **eman.command**.
- The user puts all seeds in **playground/eman.seeds**.
  - Eman runs a local copy of the seed in a fresh step dir.

#### eman redo

On cluster, jobs can fail nondeterminically.

- Bad luck when scheduled to a swamped machine.
- ▶ Bad estimate of hard resource limits (RAM exceeds the limit ⇒ job killed).
- Eman to the rescue:
  - eman redo step creates a new instance of each failed step, preserving the experiment structure.
  - eman redo step --start starts the steps right away.

To make sure eman will do what you expect, first try:

eman redo step --dry-run

#### eman clone

CLONING is initing a new step using vars of an existing one. Cloning of individual steps is useful:

- when a step failed (used in eman redo),
- when the seed has changed,
- when we want to redefine some vars:
   ORDER=4 eman clone s.lm.1d6f791c...
- Cloning of whole tracebacks:
  - The text of a traceback gets instantiated as steps.
  - Existing steps are reused if OK and with identical vars.
  - eman traceback step | eman clone
  - eman traceback step | mail bojar@ufal followed by eman clone < the-received-mail.</p>

#### eman tag or eman ls --tag shows tags

 $T \mbox{AGS}$  and  $\rm AUTOTAGS$  are:

- arbitrary keywords assigned to individual steps,
- inherited from dependencies.

Tags are:

- added using eman add-tag the-tag steps,
- stored in s.stepdir.123/eman.tag.
- $\Rightarrow$  Use them to manually mark exceptions.

Autotags are:

- specified in playground/eman.autotags as regexes over step vars, e.g.: /ORDER=(.\*)/\$1gr/ for LM,
- (re-)observed at eman retag.

 $\Rightarrow$  Use them to systematically mark experiment branches.

#### eman collect

Based on rules in eman.results.conf, e.g.:

BLEU \*/BLEU.opt BLEU\s\*=\s\*([^\s,]+) Snts s.eval\*/corpus.translation CMD: wc -1

#### eman collects results from all steps into eman.results:

# Step Name	Status	Score	Value	Tag	s and Auto	otags	
s.evaluator.11ccf590.20120208-1554	DONE	TER	31.04	5gr	DEVwmt10	LMc-news	towards-
s.evaluator.11ccf590.20120208-1554	DONE	PER	44.61	5gr	DEVwmt10	LMc-news	towards-
s.evaluator.11ccf590.20120208-1554	DONE	CDER	33.97	5gr	DEVwmt10	LMc-news	towards-
s.evaluator.11ccf590.20120208-1554	DONE	BLEU	12.28	5gr	DEVwmt10	LMc-news	towards-
s.evaluator.11ccf590.20120208-1554	DONE	Snts	3003	5gr	DEVwmt10	LMc-news	towards-
s.evaluator.29fa5679.20120207-1357	OUTDATED	TER	17.66	5gr	DEVwmt10	LMc-news	
s.evaluator.473687bb.20120214-1509	FAILED	Snts	3003				

- Perhaps hard to read.
- Easy to grep, sort, whatever, or **tabulate**.

#### eman tabulate to Organize Results

The user specifies in the file eman.tabulate:

- which results to ignore, which to select,
- ▶ which tags contribute to col labels, e.g. TER, BLEU,
- which tags contribute to row labels, e.g. [0-9]gr, towards-[A-Z]+, PRO.

Eman tabulates the results, output in eman.niceresults:<br/>PER CDER TER BLEU5gr towards-CDER 44.61 33.97 31.04 12.285gr 44.19 33.76 31.02 12.185gr PRO43.91 33.87 31.49 12.095gr towards-PER 44.44 33.52 30.74 11.95

# Related Experiment Mgmt Systems

Eman is just one of many, consider also:

- ► LoonyBin (Clark et al., 2010)
  - ⊖ Clickable Java tool.
  - $\oplus\;$  Support for multiple clusters and scheduler types.
- Moses EMS (Koehn, 2010)
  - Experiment Management System primarily for Moses.
  - Centered around a single experiment which consists of steps.
- Pure Makefiles

Yes, you can easily live with fancy Makefiles.

- You will use commands like make init.mert or cp -r exp.mert.1 exp.mert.1b
- ► You need to learn to use **\$\***, **\$@** etc.
- ▶ You are likely to implement your own eman soon. ☺

There are also the following workflow management systems: DAGMan, Pegasus, Dryad.

#### References

- Jonathan H. Clark, Jonathan Weese, Byung Gyu Ahn, Andreas Zollmann, Qin Gao, Kenneth Heafield, and Alon Lavie. 2010. The Machine Translation Toolpack for LoonyBin: Automated Management of Experimental Machine Translation HyperWorkflows. <u>Prague Bulletin of</u> Mathematical Linguistics, 93:117–126.
- Philipp Koehn. 2010. An Experimental Management System. <u>Prague Bulletin of Mathematical</u> Linguistics, 94:87–96, September.